# **DSK Stability - European equities**

## May 2021

### General information (limited period)

Date of public offering\*

2 5 2012

Net value as of the end of the month

9 933 822 BGN

DSK Bank's purchase fee

5.00%

DSK Bank's redemption fee

10.00%

**Currency and minimum transaction amount** 

BGN. 500

Annualized return since inception until the end of the current month\*\*

curren

Distributor, points of distribution

DSK Bank, 235 offices

\*\*The result does not calculate the cost of purchase and redemtion of units

## Synthetic risk indicator



Fund's risk level: Moderate

#### Recommended investment horizon

over 4 - 5 years

### Realized return for period

(non-annualized until 31/05/2021)		
1 year	3 years	*inception
3.62%	1.58%	23.27%

### Investment strategy

The Fund provides an opportunity to protect 99% of the value of invested funds while maintaining / retaining the investment during the "limited period" of the Fund's activity and, as far as compatible, an increase in the value of investments over the protected amount by realizing the maximum possible income by the Fund while assuming low to moderate risk.

**& dsk** Mutual Funds

The Fund shall invest predominantly in bonds (state, corporate) and/or bank deposits and other liquid financial assets within the meaning of Art. 38 of the ACISOCIVA including derivative financial instruments that provide exposure to stock indices based on European companies.

#### Liquidity

At a request for redemption, the customer receives the amount corresponding to the declared in the order amount after its registration with Central Depository, which is usually done by the end of the business day following the day of accepting the order. Orders can be submitted every working day until 5 p.m.;

The investor may place a redemption order in any of DSK Bank offices where the Fund is distributed, regardless which office he has purchased the units at.

### **Profile**

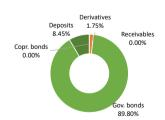
DSK Stability-European equities has been designed for investors, who:

- prefer an investment that complying with an open and limited period of the Fund has a possibility to protect 99% of the initially investments;
- seek opportunities for greater profitability, linked to the results of index/indices based on European companies;
- seek an investment with low to moderate risk.

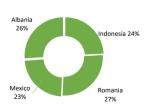
#### Historical performance Change of the invested amount of BGN 10 000 in a 5-year period Annual return (based on the NAVU, till 31/05/2021) 8.00% 13 000 BGN 6 91% 12 000 BGN 6.00% 10 673 BGN 3.91% 11 000 BGN 4.00% 3 48% 10 000 BGN 2.00% 9 000 BGN 0.00% 8 000 BGN 2016 2017 2019 2020 7 000 BGN 1.5.2016 1.8.2017 | 1.11.2017 | 1.2.2018 | 1.5.2018 | 1.8.2018 | 1.1.2018 | 1.2.2019 | 1.5.2019 | 1.8.2019 | 1.8.2019 | 1.1.2019 | 1.1.2019 | 1.1.2019 | 1.1.2019 | 1.1.2019 | 1.1.2019 | 1.1.2019 | 1.1.2019 | 1.1.2019 | 1.1.2019 | 1.1.2019 | 1.1.2019 | 1.1.2019 | 1.1.2019 | 1.1.2019 | 1.1.2019 | 1.1.2019 | 1.1.2019 | 1.1.2019 | 1.1.2019 | 1.1.2019 | 1.1.2019 | 1.1.2019 | 1.1.2019 | 1.1.2019 | 1.1.2019 | 1.1.2019 | 1.1.2019 | 1.1.2019 | 1.1.2019 | 1.1.2019 | 1.1.2019 | 1.1.2019 | 1.1.2019 | 1.1.2019 | 1.1.2019 | 1.1.2019 | 1.1.2019 | 1.1.2019 | 1.1.2019 | 1.1.2019 | 1.1.2019 | 1.1.2019 | 1.1.2019 | 1.1.2019 | 1.1.2019 | 1.1.2019 | 1.1.2019 | 1.1.2019 | 1.1.2019 | 1.1.2019 | 1.1.2019 | 1.1.2019 | 1.1.2019 | 1.1.2019 | 1.1.2019 | 1.1.2019 | 1.1.2019 | 1.1.2019 | 1.1.2019 | 1.1.2019 | 1.1.2019 | 1.1.2019 | 1.1.2019 | 1.1.2019 | 1.1.2019 | 1.1.2019 | 1.1.2019 | 1.1.2019 | 1.1.2019 | 1.1.2019 | 1.1.2019 | 1.1.2019 | 1.1.2019 | 1.1.2019 | 1.1.2019 | 1.1.2019 | 1.1.2019 | 1.1.2019 | 1.1.2019 | 1.1.2019 | 1.1.2019 | 1.1.2019 | 1.1.2019 | 1.1.2019 | 1.1.2019 | 1.1.2019 | 1.1.2019 | 1.1.2019 | 1.1.2019 | 1.1.2019 | 1.1.2019 | 1.1.2019 | 1.1.2019 | 1.1.2019 | 1.1.2019 | 1.1.2019 | 1.1.2019 | 1.1.2019 | 1.1.2019 | 1.1.2019 | 1.1.2019 | 1.1.2019 | 1.1.2019 | 1.1.2019 | 1.1.2019 | 1.1.2019 | 1.1.2019 | 1.1.2019 | 1.1.2019 | 1.1.2019 | 1.1.2019 | 1.1.2019 | 1.1.2019 | 1.1.2019 | 1.1.2019 | 1.1.2019 | 1.1.2019 | 1.1.2019 | 1.1.2019 | 1.1.2019 | 1.1.2019 | 1.1.2019 | 1.1.2019 | 1.1.2019 | 1.1.2019 | 1.1.2019 | 1.1.2019 | 1.1.2019 | 1.1.2019 | 1.1.2019 | 1.1.2019 | 1.1.2019 | 1.1.2019 | 1.1.2019 | 1.1.2019 | 1.1.2019 | 1.1.2019 | 1.1.2019 | 1.1.2019 | 1.1.2019 | 1.1.2019 | 1.1.2019 | 1.1.2019 | 1.1.2019 | 1.1.2019 | 1.1.2019 | 1.1.2019 | 1.1.2019 | 1.1.2019 | 1.1.2019 | 1.1.2019 | 1.1.2019 | 1.1.2019 | 1.1.2019 | 1.1.2019 | 1.1.2019 | 1.1.2019 | 1.1.2019 | 1.1.2019 | 1.1.2019 | 1.1.2019 | 1.1.2019 | 1.1.2019 | 1.1.2019 | 1.1.2019 | 1.1.2019 | 1.1.2019 | 1.1.2019 | 1.1.2019 | 1.1.2019 | 1.1.2019 | 1.1.2019 | 1.1.2019 | 1.1.2019 | 1.1.2019 | 1.1.2019 | 1.1.2019 | 1.1.2019 | 1.2.2020 1.2.2017 1.5.2017 -4.00% -4.03% -6.00%

### Investments and portfolio 31/05/2021)

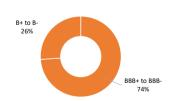




### DEBT INSTRUMENTS BY COUNTRY



## DEBT INSTRUMENTS BY CREDIT RATINGS\*



\* An available rating on the following priority is used: 1) on S&P scale; 2) on Moody's scale; 3) on Fitch scale. Ratings differing from S&P are equalized to the S&P scale

Detailed information about the units of Mutual funds distributed by DSK Bank can be obtained from the Bank's offices, distributing units of mutual funds, as well as from the websites of DSK Bank (www.dskbank.bg) and DSK Asset Management AD (www.dskam.bg).

The information is available in Bulgarian.

Investors should keep in mind that the unit value of the Mutual Fund and the generated income can decrease. Profit is not guaranteed, and they bear the risk of not retaining the initial value of their capital. Investments in units of the Mutual Fund are not insured neither by a Government Fund nor in any other way. Previous performance of the Fund has no relationship with nor is an indicator of future results.

The data in the Bulletin is based on values publicly announced on the last business day of the month.

Additional information:

ISIN: BG9000001123

Management company:

DSK Asset Management AD Address: 1000, Sofia, 36, Alabin str., floor 3

tel.: 02 / 930 1000