

Product Profile

"DSK Properties" has been designed for natural persons, legal entities and institutional investors who:

• preder an investment with higher profitability than standard bank deposit, oriented mainly to shares in REITs;

are willing to have secure and immediate liquidity without

jeopardizing the achieved investment return;

• are willing to invest funds for the mid- and long-term period;

• are willing to diversify the risk of their portfolio by a product, structured mainly by shares in REITs for securisation of

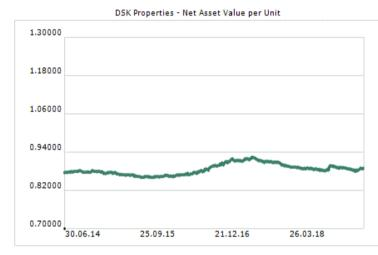
real estate properties

• are willing to have their capital managed by professionals

Realized return for period (non-annualized until 30.06.2019)

······································						
6 months	1 year	3 years	5 years	*inception		
-0,54%	0,07%	2,33%	1,85%	-10,88%		

Net Asset Value per Unit (NAVU), five-year period



Risk and return profile of the Fund

The risk/return indicator gives the overview of the risk level of the Fund and its return potential.

Immediate Liquidity

At a request for redemption, the customer receives the amount corresponding to the declared in the order amount after its • are ready to take higher level of investment risk – moderate to high registration with Central Depository, which is usually done by the end of the business day following the day of accepting the order.

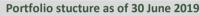
Orders can be submitted every working day until 5 p.m.;

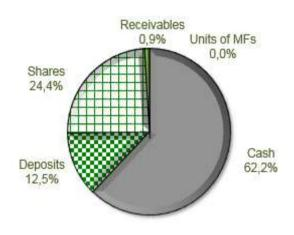
• The investor can submit a redemption order for his/her units in everv

the point of purchase as long as it offers the Fund;

• Order type-The investor can submit a purchase or redemption order for "Value" (i.e. a specific amount) as well as for "Number of Units"

Annual return							
2014	2015	2016	2017	2018			
1,66%	-1,73%	3,86%	1,11%	-1,40%			







Data as of 28 June 2019	Top five holdings of the Fund's portfolio		Characteristics
Standard deviation	Elana Agrocredit AD	6,8%	Recommended Investment Horizon
1,650%	shares		over 3 years
Net asset value per unit	Advance Terrafund REIT	5,5%	Nominal value of 1 unit - BGN 1.00000
0,89118 BGN	shares		Estimation of NAVU - daily
Fund's net asset value BGN	FNI Bulgaria REIT	7,0%	Settlement - Orders / Deals with units
675 870 BGN	shares		T / (T+1)
Max NAVU for the last 12 months 0,89915 BGN	Active Properties REIT shares	4,9%	**Purchase fee*** - 0.30% of NAVU **Redemption fee - 0.30% of NAVU
Min NAVU for the last 12 months	ERG Capital- 3 REIT	0,2%	ISIN code - BG900005082
0,88132 BGN	shares		Bloomberg code - 0237572D BU Equity
Distribution 194 DSK Bank offices	Total for the top five holdings	24,4%	*Date of public offering 07 March 2008

** Distributors's fee (DSK Bank) under its Tariff

*** Upon purchase of units with a multiple purchase order under an investment plan the fee is 50% of the current amount. The calculated return is based on NAVU and does not include any issuing and redemption costs (distribution fees) as specified in the Rules and Prospectus of the Mutual Fund. Standard deviation reflects the change in return for the last 52 weeks. All values in the Bulletin are publicly declared for the last business day of the month.

Investors should keep in mind that the unit value of the Mutual Fund and the generated income can decrease. Profit is not guaranteed, and they bear the risk of not retaining the initial value of their capital. Investments in units of the Mutual Fund are not insured neither by the Fund nor in any other way. Previous performance of the Fund has no relationship with nor is an indicator of future results. For reference with The Prospect and The Rules of the Funds organized and managed by DSK Asset Management as well as additional information, please visit the office of the Asset Management Company on the following address: Sofia 1000, 36 Alabin Str., fl. 3 or the web-site - www.dskam.bg.

